



Protect Power Systems Network Power Solution




Protect Power Systems – a trademark that appeared on the market more than 10 years ago as a manufacturer of uninterruptible power supply solutions and has now expanded the range of equipment to turnkey engineering infrastructure solutions in the energy sector, industrial automation and IT infrastructure.

All types of supplied equipment are strictly tested in production and are provided with professional commissioning and subsequent warranty and post-warranty service.

The equipment lines are constantly updated and supplemented with new products to meet modern requirements.

The complex of solutions makes it possible to provide the project with equipment from one brand as much as possible, which significantly increases the reliability of implementation and







CONTENTS


iSmart S Series Single Cabinet Data Center	Page 5-8
iSmart L Series Single Row Cabinet Data Center	Page 9-12
iSmart XL Series Dual Row Cabinet Data Center	Page 13-16
iSmart XXL Series Container Data Center	Page 17-20
Monitoring System	Page 21-22
PVS Series Rack Air Conditioner	Page 23-26
PVR Series In-row Air Conditioner	Page 27-30
PVA Series Small Room Air Conditioner	Page 31-34
PVA Series Large Room Air Conditioner	Page 35-38
PVP Series Air Conditioner Outdoor Unit	Page 39-42



Micro-module data center integrated solution application advantages

Productized and standardized design

The overall construction is based on GB50174/TIA-942 and other standards, and is based on the principles of high security, high stability, easy maintenance, scalability, high availability, applicability, versatility, manageability, economy, energy saving and environmental protection, etc. The product design is standardized and modularized to achieve factory prefabrication and rapid on-site assembly and deployment.



On-demand configuration and flexible deployment

Protect micro-modular data center adopts a productized, standardized and modularized architecture, which eliminates the need to invest in physical infrastructure in one step at the beginning when building data center infrastructure investment. Instead, only the required scale of data center needs to be deployed in the initial construction, and later, as business grows, it can be flexibly deployed and adjusted like building blocks.









Save initial investment TCO

The standardized and modular architecture design of Protect micro-modular data center means that when building the physical infrastructure of the data center, the infrastructure investment does not need to be made in one step, saving the initial investment cost. Avoiding one-time investment in infrastructure equipment such as cooling, power supply, racks, etc. takes up a lot of money and can result in high resource idle rate. Instead, only deploy data centers of the required size according to current business needs. Then, with the development of business needs and expansion as needed, cooling, power supply, racks and other equipment can be invested in phases, which greatly reduces initial construction costs, saves wasted resources, effectively improves resource utilization, and can reduce overall operating costs by about 10%. The initial construction of the data center only needs to reserve the basic water and electricity level connections for subsequent expansion.

Green energy-saving, efficient operation

With the ability to deploy flexible, on-demand data centers, Protect micro-modular data centers ensure that data center infrastructure is planned on demand, ensuring maximum efficiency and minimal energy consumption throughout the data center's lifecycle, ultimately resulting in efficient operations.

The design of Protect micro-modular data center adopts standardized and modular design, as well as the joint application of various energy-saving technologies such as closed hot and cold aisles, modular UPS, in-row cooling, and natural cooling linkage, to truly achieve green energy-saving and efficient operation.



Save floor space and increase installed capacity

The installed capacity of a single rack in an Protect micro-module data center can be more than 6-10kw, while the installed capacity of a single rack in a traditional data center is between 3-5kw. Therefore, using micro-modules to build a data center can effectively reduce the floor space of the server room and save more than 40% of the utilized space.

iSmart S Series Single Cabinet Data Center

iSmart S Product Introduction

The iSmart S series single cabinet data center integrates UPS, air conditioner, power distribution module, power and environment monitoring system, temperature and humidity detection, light and access control in a standard 19-inch server cabinet. All equipment is pre-installed and precommissioned in the factory. The on-site installation is easy and convenient, which can realize rapid deployment, occupy less area, and comes with remote web interface monitoring function, which can realize remote operation and maintenance of a site.



Product Features v



Safe and reliable

- All components follow domestic and international standardized production standards to ensure product quality.
- Pre-installation, pre-commissioning and other process are controlled at various levels to ensure product installation and operation safe and reliable.
- A single cabinet is a complete system, suitable for various complex scenes (dust, narrow space, no insulation measures, etc.).
- Integrated design, overall delivery, avoid system design problems.
- The door pop-up system can delay the aisle overheating and reserve time for data backup.
- The cabinet integrates an intelligent monitoring system to ensure the safe and reliable operation of the computer room.



High efficiency and energy saving

- Proximal refrigeration, high-efficiency power supply, and the overall annual average PUE of single cabinet ≈ 1.30.
- The power distribution, UPS, monitoring, and refrigeration cabinets are integrated to save space.
- Engineering free design, free decoration and wiring, remote operation and maintenance are not on duty, saving TCO.



Easy installation and rapid deployment



Intelligent management

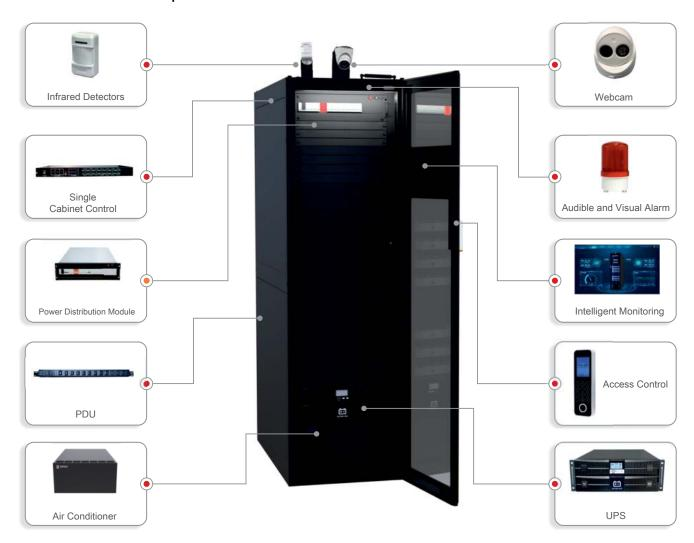
- Modular design of power distribution, easy installation and maintenance
- Rack-mounted air conditioner indoor unit, pipe thread connection, easy maintenance.
- The computer room does not need special decoration treatment, and the equipment is ready to use. Installation and commissioning cycle only need 3 hours.
- A single cabinet is a complete system, plug and play.

- The monitoring system is extensible and compatible with thirdparty monitoring systems; friendly HMI.
- Support local and remote WEB interface access, SMS alarm function.





Structure and Composition v



Applicable Scene ▼

- Computer rooms of medium and small enterprises, large enterprises, government branch offices.
- Financial business offices, communication business halls and base stations.
- · Commercial retail institutions, tourist attractions.
- Gas stations, toll stations, smart buildings.
- Grassroots public security agency, government agency.


Floor area v

The overall area of a single cabinet is 0.72m², which is suitable for computer rooms within 10-20 m², such as small archives.


System Capacity ▼

Capacity of single cabinet≈3~5kVA

Product Layout Diagram ▼

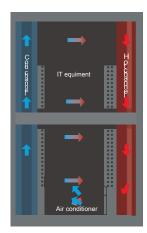


Front View



Rear View

Airflow Reference Chart ▼



Note: The layout can be adjusted according to the equipment layout.

Application Scenario ▼





	iSmart S series	single cabinet data center			
	IT rated power	3-5kW			
	Mains	220Vac,50Hz/60Hz			
Cychone	Ambient temperature	0-45°C			
System	Ambient humidity	10-95% (Relative humidity)			
	IP Class	IP5X			
	Altitude	1000m, dereating for >1000m			
	Dimension (W*D*H)	600*1200*2000mm (Without caster)			
	Space occupation	≤32U			
Cabinet	Display	10.1" touch screen LCD			
Cabinet	Lighting	Front and rear LED, front Tri-color LED			
	Cable entry	Top and bottom			
	Access control system	Fingerprint +IC/ID card + Password			
	Distribution module	63~80A			
Power Supply and	UPS	Rackmounted, 3kVA/6kVA			
Distribution System	Battery	Built-in battery or external battery cabinet			
	PDU	2pcs, 16 ports (13*C13+3*C19)			
	Supervision system	Intelligent integrated monitoring host			
	Single cabinet	Single cabinet control module			
		smoke sensor*1			
Manitaring Custom		Temperature&humidity sensor*1			
Monitoring System	Controlized Manitoring	Water leakage sensor*1			
	Centralized Monitoring	Webcam (optional)			
		Infrared detector (optional)			
		SMS alarm (optional)			
Emergency Ventilation	Method	Emergency pop-up door system			
Cooling System	Rated cooling capacity	3.7-7.5kW			
Cooling System	Rated air volume	700-1350m³/h			
	Package dimensions	720*1338*2230mm			
Mechanical	r ackage dimensions	720 1330 223011111			

Standard Parts and Optional Parts List ▼

Standard Parts	Intelligent Control Screen			PDU*2	Tri-color LED	Lamp
	Outdoor Unit	Indoor Unit	Access Control	Temperature& Humidity Sensor	Water Leakage Sensor	IC Card *5
Optional Parts	UPS	Infrared Detector	Cover Plate	Webcam	SMS Alerter	Audible and Visual Alarm
	Floating Nut	Battery Pack	Battery Cabinet	IC/ID Card	L-Rail	Tray

iSmart L Series Single Row Cabinet Data Center

The iSmart L series single row cabinet data center integrates all needed equipment into cabinet with closed hot and cold aisle, kinds of sensors monitored and managed by power and environment system, which standardize the whole data center to smaller space, comes with remote intelligent controlling, provides safe and reliable operation environment. No need for professional engineer maintenance which simplify construction, operating and maintenance.



Product Features v



Safe and reliable

- All components follow domestic and international standardized production standard to ensure product quality.
- · Pre-installation, pre-commissioning and other process are
- controlled at various levels to ensure product installation and operation safe and reliable.
- · Integrated design, improve overall system reliability.
- Intelligent pop-up door system ensure the continuous operation of the system effectively.
- Redundant design, integrated intelligent monitoring system, ensure the safe and reliable operation of the computer room.



High efficiency and energy saving

- Array/rack mount refrigeration, precise cooling, greatly improve cooling efficiency, compared with traditional computer room energy saving 25%.
- The system adapt N+X online high-efficiency modular UPS, equipped with intelligent sleep function making system save more energy.
- Remote operation and maintenance, human-free design, saving TCO.
- Closed hot and cold channels, cooling effectively, realize air inner circulation to reduce operating costs.



Rapid installation

- Engineering free design, suitable for various scenes, install rapidly.
- Modular design of power distribution, hot-swappable ,easy installation and maintenance.
- The system does not need special decoration treatment, the equipment is ready to use. Installation and commissioning cycle only need 4-6 hours.
- A single cabinet is a complete system, which can be easily and quickly expanded to 16 cabinets side by side.



Intelligent management

- Intelligently monitor power supply and environment status.
- Instant and real-time alarm through various ways(SMS, sound and light, e-mail.phone).
- The monitoring system is compatible with many parts(screen, remote APP, local LCD, remote WEB); friendly HMI.
- Provide kinds of interface(ModbusTCP, MQTT, SNMP), easy to system integration.



Applicable Scene ▼

Computer rooms of medium and small enterprises, government branch offices, commercial, medical, education, power, communication and other scenes.













Floor area v

The overall area of a single cabinet is $0.9\,\text{m}^2$, which is suitable for computer rooms within $20\text{-}60\,\text{m}^2$.

System Capacity ▼

Capacity of single cabinet≈3~7kVA

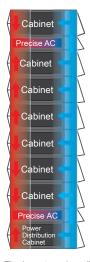



Airflow Reference Chart

\blacksquare


Application Scenario







Note: The layout can be adjusted according to the equipment condition



The difference with traditional solution



	iSmart L series single row data center	Traditional data center		
Design	Pre-commissioning in dustry, put into use directly	Different supplier coordinate		
Power	Rack mount, modular, including thunder	Isolated design, installation without thunder		
Distribution	protection	protection		
Installation	Distributed wiring, integrated in dustry, modular	Long construction period, design on site, lack of reliability		
Scalability	All components are modular, adjust module number rapidly	Lack of expandability		
Construction Time	4-6 hours	40 days(including decoration)		
Appearance	Unified and harmonious appearance	Hard to unified size/color		
Dustproof	Totally enclosed system, IP5X,targeted protection of core equipment	Not avaliable(high cost of dustproof)		
Cooling efficiency	Enclosed hot and cold air channel, cooling by the	No isolation of hot and cold air channel,		
Cooling emclericy	nearest AC, improve cooling efficiency	low utilization		
Noise	<45dB(A)	>65dB, not suitable for human long-term work		
Monitoring	Local and remate manifesing burner free	Isolated monitoring equipment, different		
System	Local and remote monitoring, human-free	interface,incompetible		
	Embeded Linux system, long-term operation safe	Industrial PC, easy to crashing, monitor		
Client interface	and steady, graphical interface, easy	interface incompetible		
	management	interface incompetible		
Emergency	Emergency pop-up door, make good use of room	Niet eveliele		
solution	to dissipate heat, maximize the time of	Not avaliable		
	emergency operation Unified brand and service, full service during the	Different guarantee period service interface		
Service	life of product	and phone number		



Parameters •

	iSmart L s	series single ro	ow data center		
	IT cabine	t number	2-15 cabinets		
	Mai	ins	220Vac, 50/60Hz, 1Ph+N+PE; 380Vac, 50/60Hz, 3Ph+N+PE		
Overall plan	Ambient Te	emperature	0-45°C		
	IP C	lass	IP5X		
	Altito	ude	1000m, derated for>1000m		
	Dimension	n(W*D*H)	600*1400*2000mm(Without caster)		
	Disp	olay	10.1 inch touch screen LCD		
0-1-:	Ligh	ting	Front and rear LED, front Tri-color LED		
Cabinet	Cable	entry	Top and bottom		
	Door S	ecurity	Fingerprint+IC/ID card+Password		
	Emergeno	y Method	Pop-up door system		
	Distribution	Total input current	63-200A		
	Distribution system	Thunder protection	C Level		
		Capacity	10kVA-90kVA		
Power supply and	UPS	Input Voltage	220Vac, 50/60Hz, 1Ph+N+PE; 380Vac, 50/60Hz, 3Ph+N+PE		
distribution system		Operation Mode	1(phase in)/1(phase out), 3/1, 3/3		
		Battery	Battery pack/cabinet		
	PDU	Normal	2pcs, 16ports(13*C10A + 3*C16)		
	PDO	Intelligent	Intelligent PDU 24 ports (optional)		
	Power	Supply	Mains power supply		
	Cooling (Capacity	3.7-25kW		
Refrigeration system	Installatio	n Method	Rack-mount/array can be chosen		
	Inlet Outle	et Method	Air flow out from ahead and circle to back		
	Compress	sor Type	Variable frequency		
	Dynamia Enviror	amont Monitoring	Intelligent intergrated monitoring host		
	Dynamic Enviror	nment Monitoring	Standard power collection		
			Smoke sensor*1, can have an addition		
			Temperature&humidity sensor(optional)		
Monitoring system	Environmen	t Monitoring	Water leakage sensor*1		
			Webcam(optional)		
			Infrared detector(optional)		
	Other Optiona	A Accesorios	SMS alarm(optional)		
	Other Optiona	II ACCESSUITES	Audible and visual alarm(optional)		

The above parameters are for reference only, the actual configuration parameters are based on customer needs.

iSmart XL Series Dual Row Cabinet Data Center

iSmart XL series dual row cabinet data center adopts modular design, integrating power supply and distribution system, air conditioning system, cabinet system, closed aisle system, monitoring system and cabling system into one, and configuring various environmental data sampling sensors for unified monitoring and management by eSite cloud map monitoring system, realizing automatic control and intelligent operation and maintenance, enhancing data center reliability, availability and maintainability.





Safe and reliable

- All components are manufactured according to international and domestic standards to ensure product quality;
- Data center productization, productization reliability up to 99.999%. Adopt integrated design to enhance the overall reliability of the system;
- Redundant design of key components to improve system reliability:
- The data center power distribution and cooling system is designed according to the international class A server room (international standard Tier Iv level);
- Integrated intelligent monitoring system, early warning of key data to ensure the safety of server room operations reliable.



High efficiency and energy saving

- The average annual PUE can be reduced to 1.30;
- The use of in-row air conditioner cooling, closed cooling space to achieve precise cooling near the server side, greatly improving the efficiency of cooling, compared with the traditional server room can save energy by more than 35%;
 N+X high efficiency online modular UPS with intelligent sleep function to save more energy;
- High density deployment, single cabinet up to 10kW;
- Integrated power supply and distribution, space saving, 1-2 more equipment cabinets can be deployed;
- · Remote O&M is unattended, saving TCO.



Easy installation

- Standardized components, modular architecture, and rapid ondemand deployment to match your business;
- No need for professional machine room, can be installed directly on the concrete floor of the building, reducing the supporting engineering;
- The products are standardized, modular, plug-and-play, and easy to install, greatly reducing the installation cycle.



Intelligent management

- Intelligent and monitoring of the working status of power and environmental systems;
- Intelligent lintel, visual display of key information, easy operation and maintenance;
- Real-time alerts can be made in time by SMS, telephone, email, sound and light, etc;
- Provide a variety of human-machine interaction methods such as operation and maintenance large screen, remote APP, local LCD and remote WEB;
- Provide a variety of northbound interfaces such as ModbusTCP, MQTT, etc. for easy system integration.



Parameters •

		iSmart X	L series dual row cabinet data center			
			Parameters			
	Size(W*D	*H)	3600*L*2600mm (L≤15000mm)			
	IT rated po	ower/cabinet	3~10kW			
	Door Spec	cifications	Automatic sliding doors/manual sliding doors/pull-out doors			
	Intelligent	Lighting	LED white light, intelligent color ambient light, linkage with monitoring system.			
	Access Co	ontrol System	Support face/fingerprint/password/IC and other methods can be selected			
System	Ambient to	emperature	0-45°C			
	Ambient H	lumidity	10-95% , Relative Humidity			
	Protection	class	IP20			
	Altitude		1000 m, more than 1000 m need to be derated.			
	Installation	n method	Direct concrete floor installation / Raised floor installation			
	Size(W*D	*H)	600/800*1200*2000mm			
Cabinet	Available Space		42U			
	Inlet meth	od	Support up/down wire feed			
		Input method	Single circuit MCCB/Dual circuit ATS			
		Grid system	380/400/415Vac,50/60Hz			
	Power	Specification	63~400A			
	Distribution Cabinet	Lightning Protection	B/C class optional			
	00000	Туре	Integrated UPS distribution cabinet/precision distribution cabinet/intelligent busbar			
Power		Capacity	Built-in maximum 200kVA, external 200kVA or more			
Distribution System	UPS	Input Frequency Range	40-70Hz			
	UF3	Output PF	1			
		Battery	Built-in cabinet type battery cabinet or external battery cabinet			
	PDU	Ordinary Type	[National standard 12-bit 10A + 3-bit 16A]*2			
	1 00	Smart Type	24-port intelligent PDU (optional)			
	Air Conditi	ioner Capacity	12.5~60kW			
Cooling System	Cooling m	ethod	Air-cooled			
	Refrigerar	nt	R410A			
	HMI		21.5 inch touch screen			
Monitorina Custa	System Fu	unctions	Remote WEB/Centralized monitoring of power, environment, video, access control system/Northbound interface			
Monitoring System	Monitoring	g accessories	Smoke sensor/T&H sensor/water flood sensor/infrared sensor/webcam/access control/fire linkage			
	Alarm met	thod	E-mail/SMS(optional)/sound and light alarm(optional)/telephone voice(optional)/APP(optional)			

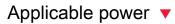
The above parameters are for reference, the actual configuration parameters are subject to customer requirements.

Applicable Scene ▼

Large-scale data center, campus data center and other core business server room, suitable for Government, medical, education, finance, telecom and other leasing and self-use businesses.







The maximum supported power of a single cabinet is 10kW per cabinet. And it supports up to 50 cabinet which includes air conditioner and power distribution cabinet.









Diversified configurations **v**





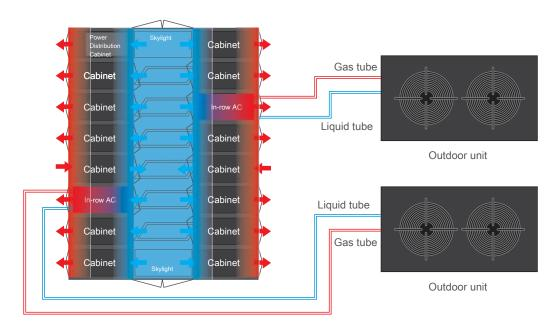


Professional VERSION

Standard VERSION



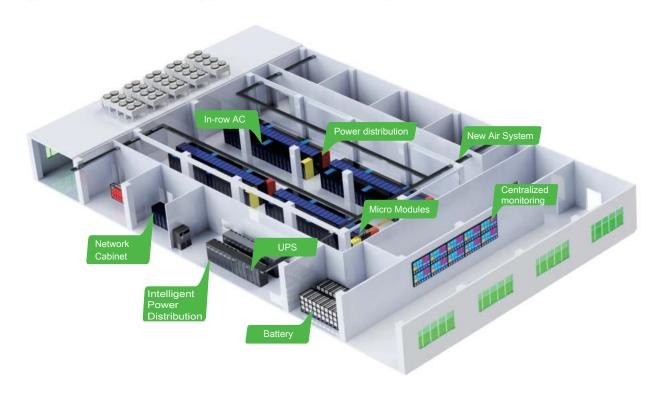
Air flow organization reference chart ▼



When the outdoor unit is higher than the indoor unit: the vertical height difference between indoor and outdoor units should not exceed 20m; when the indoor unit is higher than the outdoor unit: the vertical height difference between indoor and outdoor units should not exceed 5m.

The equivalent length of one way pipeline should not exceed 30m, please contact with professional engineers for more information!

Integrated Data Center Application Scenario Diagram 🔻



iSmart XXL Series Container Data Center

iSmart XXL series container data center adopts all-in-one design and factory prefabricated installation, integrating power supply and distribution system, air conditioner system, cabinet system, closed aisle system, monitoring system and fire protection system in a container, forming a unit that can operate independently and be monitored and managed by eSite monitoring system, meeting the outdoor data center construction needs of rapid deployment and agile delivery.



Product Features ▼



Safe and reliable

- All components follow domestic and international standardized production standard to ensure product quality.
- Ip55 protection, with excellent waterproof performance, suitable for a variety of complex scenes.
- Redundant design of key components to improve system reliability
- Integrated video, access control and intelligent monitoring management system to ensure safe and reliable equipment operation.



High efficiency and energy saving

- All-in-one design, hot and cold aisle isolation, fully enclosed design, improve the efficiency of cooling capacity and save energy.
- Adopt full inverter precision air conditioner, output cooling capacity on demand, precise cooling and save more energy.
- Adopt energy-efficient modular UPS with intelligent sleeping function, more energy-saving.
- Integrated design of power distribution cabinet and UPS, saving space.





Rapid installation

- Power supply and distribution, air conditioner, cabinets system, closed access, monitoring system and fire protection system are factory prefabricated and preinstalled, plug-and-play.
- Standard container, in line with domestic and international sea and land transportation conditions, worldwide reachable.
- No need for professional server room, can be installed directly on the concrete floor of the building or outdoor, simple and fast.



Intelligent management

- Intelligently monitor the working status of power and environmental system.
- Real-time alerts can be made in time via SMS, telephone voice, email, sound and light.
- Provide a variety of human-machine interaction methods such as O&M screen, remote APP, local LCD and Web.
- Provides ModbusTCP, MQTT and other northbound interfaces to facilitate system integration.

Applicable Scene ▼

It is especially suitable for data centers in special industries such as sports venue construction, military camp deployment, oil exploration, marine scientific research, disaster preparedness, and emergency communications, as well as data centers restricted by space, geographical environment, and environmental protection.

Applicable power ▼

Capacity of single cabinet≈9kW



Sports events



Oil exploration

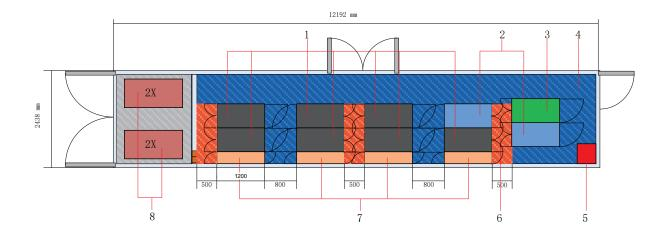


Marine scientific research



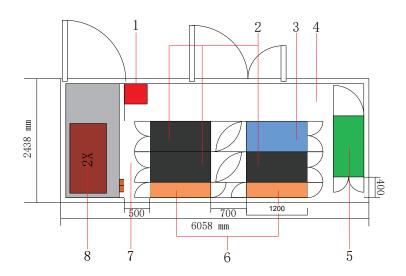
Emergency communications

Product Layout Diagram v



- 1 IT rack cabinet
- (2) Battery cabinet
- 3 Power distribution cabinet
- (4) Cold aisle

- 5 Fire extinguisher
- (6) Hot aisle
- (7) In-row air conditioner
- (8) Outdoor unit



- 1 Fire extinguisher
- ② IT rack cabinet
- 3 Battery cabinet
- 4 Cold aisle

- **(5)** Power distribution cabinet
- **6** In-row air conditioner
- 7 Hot aisle
- 8 Outdoor unit

Product Demo ▼







China market

Overseas markets





Parameters ▼

		iSmart XXL Container Data Center Produ	ıct Specification					
		40ft layout All-In-One solution	20ft layout All-In-One solution					
	Size of IT cabinet (W×D×H) mm	600×1200×2000	600×1200×2000					
Cabinet	Num. of IT cabinet (pcs)	8	3					
System	Power of each cabinet (kW)	6/9 (High density)	6/9 (High density)					
	Total power (kW)	48/72 (High density)	18/27 (High density)					
Power and	Power supply system	250A Dual input/ATS optional; 380/400/415V, 50/60Hz, 3Ph+N+PE; input lightning protection 8/20us, In=20kA, Imax=40kA	125A Dual input/ATS optional; 380/400/415V 50/60Hz, 3Ph+N+PE; input lightning protection 8/20us, In=20kA, Imax=40kA					
Distribution	UPS	Modular Online UPS 90~150kVA	Modular Online UPS 40~90kVA					
System	Battery back-up time	In-row battery cabinet, the number of battery and capacity can be selected according to project requirements						
	PDU	16 port IEC PDU (C	13*12+C19*4) ,32A					
Cooling System	Cooling method	Default installation of 25kW air-cooled inv	verter in-row air conditione(300mm wide)					
B.4 24 - 25	Power and environment system	Monitoring host can realize the centralized monitoring of integrated power distribution cabinet, UPS air conditioning, access control, video, fire, etc., and support sound and light, telephone, WeCha SMS, e-mail multiple alarm methods						
Monitoring System	Access control	Support IC card + password + fingerprint three-in-one access control system, optional face recognition						
	Local Display	Support 10.1 inch touch screen, support local touch screen, client, remote Web, mobile app ar other display methods						
Fire Prevention System	Fire extinguishing system	Automatic flooding fire extinguishing system, cold/hot aisles are equipped with smoke and temperature sensor, automatic control of fire gas release, support for sound and light, gas releas indicator and other warning methods, support for manual emergency opening of the fire extinguishin system (optional Pipe fire extinguishers)						
<i>-</i> ,	Fire extinguishing gas	FM200/HFC-227ea (I	Novec 1230 optional)					
	Container size (H×W×L) mm	40ft:2896×2438×12192	20ft:2896×2438×6058					
Container	Weight of container (T)	8	4					
Structure	Container load- bearing (T)	15	7					
	Container protection	Waterproof, dustproof, anti-	mold, protection grade:IP55					
Operation Environment	Ambient temperature (°C)	-40~50 (-20 °C below require optional low temp insulation tre						
	Altitude (m)	More than 1000m need to be derated						

Monitoring System

The monitoring system adopts the centralized monitoring of IoT, the composition of the local power and environment monitoring host and the expanded control module, providing a set of the computer room monitoring system with complete functions, flexible deployment and high reliability

- Support the intelligent detection of all equipment such as UPS, air conditioner, power distribution, environmental detection, security, fire protection, etc.;
- Support multiple monitoring methods such as local LCD, local web, cloud web, mobile APP, etc.;
- · Support multiple alarm methods such as telephone, SMS, email, audible and visual alarm;
- Support multiple northbound interfaces such as MQTT, ModbusTCP, SNMP, etc.;





Monitoring Interface ▼







Performance Characteristics ▼



Complete history record, with event processing record function, and download and export



WEB access setting, no need for B/S structure software Installation



Standardized connection makes implementation easier and faster.



Diversified warning methods, such as SMS, mail files, sound and light.



Modular design, easy to install and maintenance.



Built-in large-capacity SD card can store long time history events and data records.



LCD monitor Mainframe visual management



Monitoring Network Diagram ▼



PVS Series Rack Air Conditioner

The PVS series rack air conditioner is a special air conditioner for circulating cooling the internal air flow of the cabinet, it provides stable and reliable temperature and humidity regulation services for micro-data centers, and improves the stability and reliability of all kinds of equipment in micro-data







7.5kW Split Type



3.7kW Integrated Type



12.5kW Split Type

Product Feature V



Safe and reliability

- Mainstream brands are used for key components, making operation more stable and reliable.
- Using R410A green refrigerant, in line with international green refrigerant requirements.
- Standard with RS485 interface, support remote centralized control, call self-starting, timed power on and off.
- Advanced microprocessor controller with multi-level password protection to prevent misuse.



High efficiency and energy saving

- Standard EC fan, lower noise, better airflow organization, accurate automatic control of airflow output.
- High-efficiency DC inverter compressor, real-time adaptation to changes in heat load in the cabinet, infinitely adjustable refrigeration capacity.
- Equipped with electronic expansion valve to quickly and precisely adjust the system refrigerant flow, saving 30% energy compared with traditional expansion valve.
- Adopt large area "V" shape evaporator design, make heat exchange faster and more efficient.



Diversified configuration

- Covering multiple cooling range segments, suitable for different power cabinet applications.
- Standard configuration of the upflow supply and horizontal airflow supply, optional front air supply form.
- A wide variety of options.



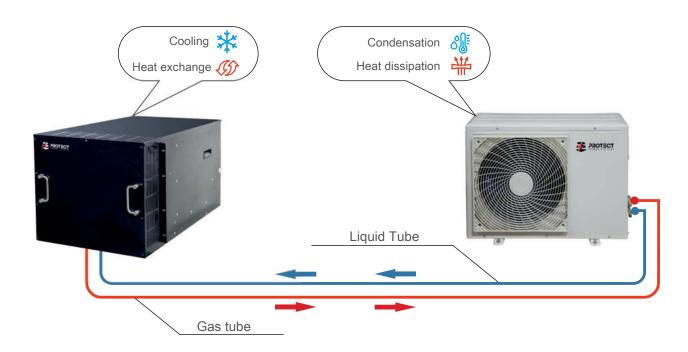
High adaptability

- Rack-mounted pull-out design for easy handling and maintenance
- Support single cabinet and multi-cabinet cooling applications, support cabinet online expansion, business without interruption.
- Compact structure, effectively reducing the occupation of valuable U space in the cabinet.
- Working power supply supports 50/60Hz voltage frequency, more flexible configuration.
- Standard models are suitable for outdoor ambient temperature -20~45°C, and optional low temperature components are available to meet outdoor temperature as low as -40°C.





Operation Principle v



Applicable ▼



Modular data center



High heat density data machine room



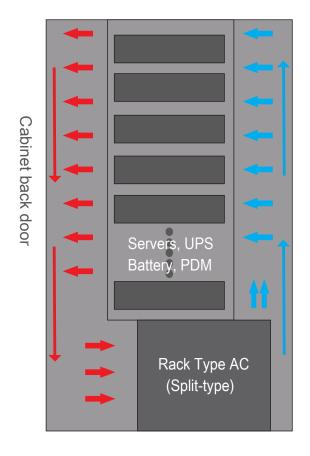
Container data center



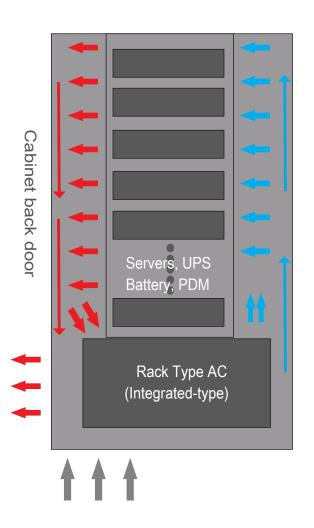
Small and medium-sized data center



Application Scenario ▼



Scenario 1 Side view of single cabinet



Scenario 2 Side view of single cabinet



Specification <

Indoor unit

	Unit	PVS-03/PVP-05		PVS-07	/PVP-10	PVS-12/I	PVS-03UH	
Unit configuration	-	Constant Temp	Constant Temp&Hum	Constant Temp	Constant Temp&Hum	Constant Temp	Constant Temp&Hum	Constant Temp
Total cooling capacity	kW	3.7	3.7	7.5	7.5	12.5	12.5	3.7
Sensible cooling capacity	kW	3.7	3.7	7.5	7.5 7.5		12.5	3.7
Ton(USA)		1	.05	2	2.13	3.8	3.55	
Air volume	m³/h	700	700	1350	1350	2300	2300	700
Sensible heat ratio	%	100	100	100 100		100	100	100
Heating capacity	kW	1	1	2	2 2		3	1
Humidification capacity	kg/h	-	0.5	-	0.5	-	0.5	-
Compressor type	/			DC frequer	ncy conversion			-
Voltage	V	220	220	220	220	220	220	220
Frequency	Hz	50/60	50/60	50/60	50/60	50/60	50/60	50/60
Phase	Р	1	1	1	1	1	1	1
Full load current	Α	13.5	13.6	28.6	28.8	29	29	13
Unit weight	kg	26	27	35	36	47	49	58
Unit width	mm	440	440	440	440	440	440	440
Unit depth	mm	800	800	800	800	800	800	970
Unit height	mm	219(5U)	219(5U)	310(7U)	310(7U)	440(10U)	440(10U)	350(8U)

Outdoor unit

VCP***	Unit	5	10	18	-
Air volume	m3/h	2800	3500	5000	
Voltage	V	220	220	220	-
frequency	Hz	50/60	50/60	50/60	-
Phase	Р	1	1	1	-
Unit width	mm	886	882	995	-
Unit depth	mm	340	380	440	-
Unit height	mm	605	720	1256	-

Test condition: The indoor dry-bulb temperature is 37°, and the relative humidity is 24%. Working temperature: -20~45°C, less than -20°C need to add low temperature components.

PVR Series In-row air conditioner

(12.5kW-60kW)

In-row air conditioner •

PVR series in-row air conditioner is kind of intelligent temperature control product especially suitable for modular data center. It is usually deployed in the cabinet arrangement, installed side by side with the server cabinet, combined with enclosed hot and cold aisle, close to the heat source and efficient cooling, creating an ideal operating environment for the key infrastructure of the data center.





Product Features v



High reliability

- Adopting variable frequency scroll compressor, excellent resistance to liquid impact and lower noise.
- Highly reliable full frequency conversion control, starting current less than rated current and lower impact of power grid.
- Adopting two stage evaporator, add water tray in the middle, effectively prevent blowing water.
- Intelligent detection of supply voltage, frequency and threephase imbalance.
- Adopting high-quality components that are strictly tested and certified.
- · High strength structure design could ensure solid and reliable.



High efficiency and energy saving

- · Accurate control of temperature and humidity.
- Adopting variable frequency scroll compressor that has 20%~100% dynamic adjustment of cooling capacity output.
- Adopting EC Backward Centrifugal Fan, adjusts the speed output according to the real-time thermal load change.
- Adopting electronic expansion valve that has fast response speed and precise flow adjustment.
- Full frequency conversion design, intelligent control cooling capacity and air volume output on demand to achieve efficient operation.
- High return air temperature design improves cooling efficiency.



Diversified configuration

- High refrigeration density, the max refrigeration capacity of the full cabinet is 60kW, max cooling capacity of half cabinet is 35kW.
- Standard electrode humidifier, support optional wet film humidifier.
- Optional delivery style grid to meet left and right air delivery needs.
- Optional fluorine pump natural cooling module to make full use of free natural cooling source.
- Optional dual power input.



Intelligent management

- · Using 7-inch color capacitive touch screen.
- Support graphic status and temperature and humidity curve display.
- Support 64 units for CAN communication networking.
- 10 temperature sensors can be connected.
- · Standard Rs485 interface, support optional SNMP interface.
- Three-level password protection, hierarchical authorization management.
- · Multiple intelligent control modes.



Specification ▼

	Unit	PVR-12	PVR-25	PVR-30	PVR-40	PVR-50	PVR-60			
Unit Configuration	-	*	Refrigeration type / Constant temperature&humidity type							
Total cooling capacity	kW	12.5	25.5	30.8	42.8	51.5	62.7			
Sensible cooling capacity	kW	12.5	25.5	30.8	42.8	51.5	62.7			
Ton(USA)		3.55	7.25	8.76	12.17	14.64	17.83			
Air volume	m³/h	2800	5000	5200	8500	10500	11500			
Heating capacity	kW	3	4.5	4.5	6	6.5	6.5			
Humidifying capacity	kg/h	1.5	3	3	3	3	3			
EER	/	3.38	3.07	3.18	3.3	3.56	3.18			
Power supply	/	380V 50/60Hz	380V 50/60Hz	380V 50/60Hz	380V 50/60Hz	380V 50/60Hz	380V 50/60Hz			
Width	mm	300	300	300	600	600	600			
Depth	mm	1100/1200	1100/1200	1100/1200	1100/1200	1100/1200	1100/1200			
Height	mm	2000	2000	2000	2000	2000	2000			
Weight	kg	200/210	220/230	230/240	300/310	330/340	335/345			
Outdoor unit	Unit	PVP-18	PVP-38	PVP-45	PVP-56	PVP-76	PVP-88			
Air volume	m³/h	5000	12000	15000	15000	22000	28000			
Fan Num.	pcs	2	1	1	1	2	2			
Size(W*H*D)	mm	832*1220*310	982*740*1378	1275*750*1578	1275*750*1778	1275*740*2178	1275*750*2378			
Weight	kg	64	136	138	152	178	188			

Working temperature: -20~45°C, less than -20°C need to add low temperature components.

Applicable Scene v



Modular data center



High heat density data machine room



Container data center



Small and medium-sized data center

^{* :} PVR-12 has constant temperature type/constant temperature & humidity type. Test condition: The indoor dry-bulb temperature is 37°, and the relative humidity is 24%.

PVR Series In-row air conditioner



scroll






EC Fan ▼

High efficiency EC centrifugal fan with low energy consumption, high cooling efficiency, less maintenance, and it can adjust the speed output according to the real time heat load changes to achieve maximum savings in operating energy consumption, more than 40% less than ordinary fans.



The use of electronic expansion valve, has fast response speed, can quickly stabilize the working conditions, as well as accurate control of refrigerant flow, with variable frequency compressor to achieve energy saving.



PVA Series Small Room Air Conditioner

PVA series small room precision air conditioner of is a special precision air conditioner for small and medium-sized server rooms, power distribution rooms, battery rooms, communication base stations and other places, providing indoor environment temperature and humidity and cleanliness control.



Product Features ▼



Energy efficient



Safe and reliable



Intelligent control



Customizable









Energy Efficient ▼

- Large air volume, small enthalpy difference, high sensible heat ratio design, to meet the temperature control needs of the server room.
- High energy-efficient compressor with electronic expansion valve as standard for fast response and more accurate flow adjustment.
- High efficiency backward tilting centrifugal fan with low energy consumption and high air volume to ensure uniform temperature and humidity distribution in the server room.
- The use of high-efficiency internally threaded copper tubes and hydrophilic layer-plated open-window aluminum fin evaporators for higher heat transfer efficiency.
- Outdoor fan with infinitely adjustable speed control, matching condensing pressure operation, energy saving and noise reduction.
- · Standard with electrode humidifier, higher humidification efficiency and wider application range.

Safe and reliable ▼

- Use of rigorously certified, high-quality devices to enhance reliability.
- Products are subjected to rigorous and repeated testing and verification, with high standards required for high quality delivery.
- 365 x 24 hours non-stop operation, long life design and low maintenance costs.
- · Ultra-wide grid adaptability to avoid frequent start/stop of air conditioners.
- Highly efficient and environmentally friendly refrigerant R410A as standard.
- · Threaded quick coupling design for no welding on site.







Intelligent control v

- · 4.3-inch true color touch screen, multi-level password authority, system self-test diagnostic function, more intelligent;
- Comprehensive monitoring and display of power supply voltage, frequency, phase sequence, cooling capacity, air volume, temperature and humidity curve and other key information, real-time control of the normal state of the system;
- Up to 64 air conditioners can be rotated patrol group control to achieve scheduled rotation, fault rotation, cascading, demand synchronization, anti-competitive operation, etc;
- · Support power-on self-start and timer on/off functions, easy to manage air conditioners;
- · Local storage of not less than 1000 history records, easy to view and trace;
- · Standard RS485 interface, support optional SNMP interface.









- · Standard with electrode humidifier, support optional wet film humidifier;
- 100% full frontal maintenance and more flexible installation;
- · Support optional upper pipe / upper drainage to meet the needs of different scenarios;
- Support AC/EC fans optional according to actual needs;
- · Optional dual power input;
- · A variety of air supply methods to meet a variety of applications;
- · Optional phase tolerance function to better protect the power of air conditioners.



Technical parameters ▼

	Unit	PVA-05	PVA-07	PVA-12	PVA-17	PVA-20		
Configuration	_		Refrigeration typ	e / Constant Temp&Humidity type				
Total cooling capacity	kW	5.5	7.5	12.5	17	20.5		
Sensible heat ratio	W/W	0.9	0.9	0.9	0.9	0.9		
Ton(USA)		1.56	2.13	3.55	4.83	5.83		
Refrigerant Type	_			R410A				
Expansion valve Type	_		Elect	ronic expansion	valve			
Air volume	m3/h	2000	2300	3200	5000	5500		
Heating capacity	kW	3	3	3	6	6		
Humidification capacity	kg/h	3	3	3	3	3		
Width	mm	520	520	600	700	700		
Depth	mm	420	420	520	700	700		
Height	mm	1750	1750	1800	1900	1900		
Grid type	-	220V	/50Hz	380V/50Hz				
Refrigeration type full load current	А	10.5	14.9	10.8	14.3	14.6		
Constant Temp&Hum type full load current	А	23	25	18.2	20	20		
Weight	kg	62	65	100	120	130		
		Outdo	or unit					
Model	-	PVP-07SF	PVP-10SF	PVP-18SF	PVP-24SF	PVP-28SF		
Air volume	m3/h	2800	3500	5000	7000	7000		
Grid type	-			220V/50Hz				
Width	mm	840	830	832	1050	1050		
Depth	mm	285	311	330	400	400		
Height	mm	606	720	1246	1560	1560		
Weight	kg	28	32	50	90	90		

Remarks:

- 1. The above performance parameters are based on, indoor return air 24°C, relative humidity 50%, outdoor temperature 35°C
- 2. The small room precision air conditioner is divided into two different air supply methods: top front air supply and downflow air supply
- 3. Small room precision air conditioner under the fan type is divided into two forms of fan sinking and not sinking
- 4. Working temperature: -20~45°C, less than -20°C need to add low temperature components.

PVA Series Large Room Air Conditioner

PVA series large room precision air conditioner is a special precision air conditioner for medium and large IDC rooms, communication rooms, equipment rooms and other places to provide internal environmental temperature and humidity and cleanliness control. It is used to ensure that cabinet equipment, server equipment, etc. have a reasonable temperature and humidity operating environment.



Product Features ▼



High efficiency and energy saving

- Adopt the design of large air volume, small enthalpy difference and high sensible heat ratio.
- · V or A shape evaporator, high heat exchange efficiency.
- High-precision electronic expansion valve, precise regulation of refrigerant flow.
- EC fan with real-time adjustment of airflow output according to the demand.
- Inverter outdoor fan, adjust speed according to change of system pressure, operating efficiently.
- Use R410A green refrigerant, in line with international green refrigerant requirements.
- Hermetic scroll compressor for higher efficiency and more stable operation.



Safe and reliable

- The main components adopt international famous brands Copeland compressors
 - Fans-tech or Ziehl-Abegg EC fan
 - LS circuit breaker
 - Schneider contactors
 - Standard G4 filter
- 365 x 24 hours uninterrupted operation, long service life and low maintenance cost
- Intelligent monitoring of air conditioner power supply voltage, frequency and three-phase unbalance
- Double electric control box design, strong and weak electrical isolation to avoid signal disturbance.
- The products have been tested and verified, high standard requirements, high quality delivery.











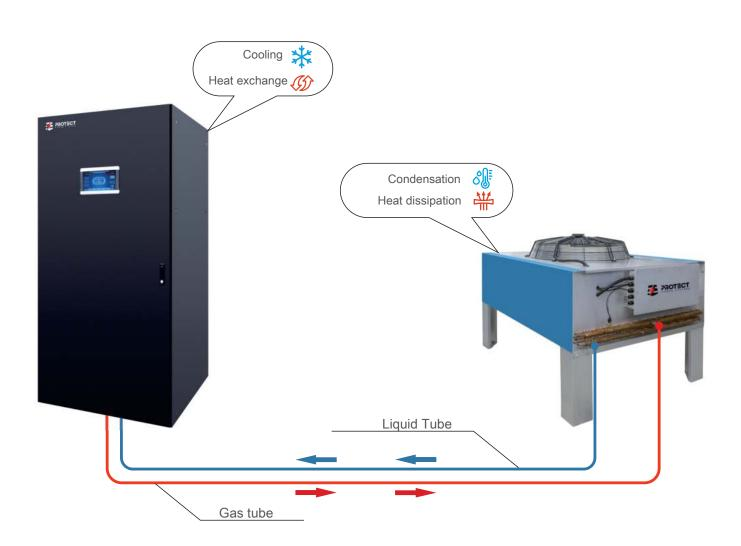
Intelligent management

- ☑ Standard 10-inch color capacitive touch screen.
- Standard RS485 interface and SNMP interface.
- Support temperature and humidity curve display and graphic status display.
- ☑ More than 2000 historical alarm information storage.
- ☑ Use CAN communication to do network group control.

Customizable

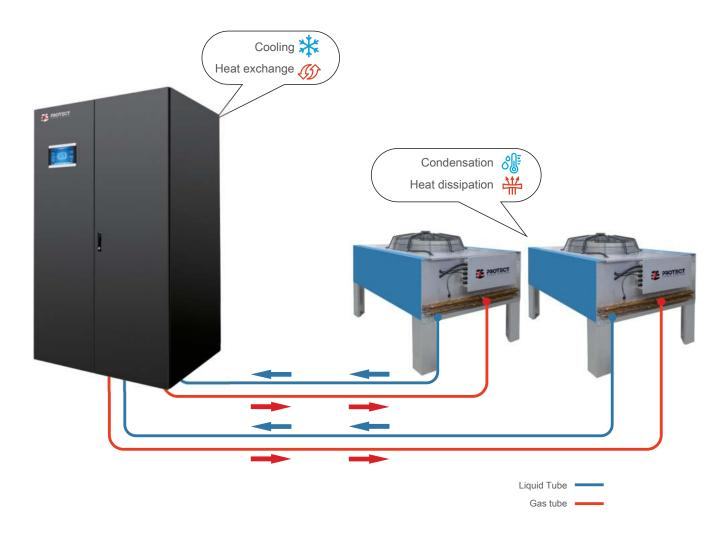
- ☑ Optional water leakage detector, front-up flow kit.
- Support upflow supply, top front supply and downflow supply, which can be flexibly selected according to the actual application requirements.

Operation Principle v



Schematic diagram of single compressor system

Operation Principle v



Schematic diagram of dual compressor system

Applicable Scene ▼



Large-scale server room



Traditional Server Room



Large-scale data centers



High heat density data center



Technical parameters ▼

Model	PVA-25	PVA-30	PVA-35	PVA-40	PVA-45	PVA-50	PVA-50 (Dual Sys.)	PVA-60 (Dual Sys.)	PVA-70 (Dual Sys.)	PVA-80 (Dual Sys.)	PVA-90 (Dual Sys.)	PVA-100 (Dual Sys.)
Configuration		Constant Temp&Humidity										
Total cooling capacity (kW)	27.5	31.2	36.2	40	45.6	50	51.2	62.4	72.4	80	91.2	100
Sensible cooling capacity(kW)	25.8	28.3	33.3	38	41.1	46	46.1	56.6	66.6	76	82.2	92
Ton(USA)	7.82	8.87	10.8	11.37	12.97	14.22	14.56	17.74	21.61	22.75	25.93	28.43
Air volume (m³/h)	8000	9000	11000	12000	12500	13500	13500	18000	22000	24000	25000	27000
Heating capacity (kW)	6	6	6	10	10	10	10	10	10	12	12	12
Humidification capacity (kg/h)	6	6	6	10	10	10	10	10	10	10	10	10
AEER (W/W)	4	4	4	4	4	4	4	4	4	4	4	4
Compressor type					Hermetic	Scroll Re	efrigerant (Compress	ors			
Fan type						Е	C Fan					
Refrigerant						F	R410A					
Power supply						380√	//50Hz 3P					
Full-load current(A)	42	45	48	48	56	56	60	70	78	78	88	88
Width (mm)	900	900	900	900	1100	1100	1200	1800	1800	1800	2200	2200
Depth (mm)	995	995	995	995	995	995	995	995	995	995	995	995
Height (mm)	1975	1975	1975	1975	1975	1975	1975	1975	1975	1975	1975	1975
Weight(kg)	320	325	350	370	450	470	550	600	650	690	850	880

NOTE:

- 1. Test conditions: indoor return air temperature 24°C, relative humidity 50%, outdoor temperature 35°C.
- 2. AEER test conditions: indoor return air temperature and humidity: 24°C/50%RH, outdoor temperature 35°C/25°C/15°C/5°C/-5°C respectively.
- 3. The upflow supply fan set supports two different air outlet methods: vertical top air supply (with on-site air duct) and top front supply.
- 4. Top front supply mode, can add front up flow kit on site (height increase) or standard height top front supply (factory prefabricated).
- 5. In order to save fan consumption, efficient cooling, downflow supply air conditioner standard products for the fan sink type, electrostatic floor height recommended \geq 450mm.
- 6. In case of special circumstances at the site, the downflow supply air conditioner can support the customization of the optional fan unsinking, or other ways of air supply and return, etc.
- 7. Working temperature: -20~45°C, less than -20°C need to add low temperature components.

PVP Series Air Conditioner Outdoor Unit



PVP series outdoor unit, a new generation of high-efficiency and energy-saving precision air conditioner outdoor unit designed and developed by our company, is divided into two types: single-system and dual-system. The single system outdoor unit is used to match the single system indoor unit or the single cooling system of the dual system indoor unit. The dual system outdoor unit is used to match the indoor unit of dual system.



For PVS series rack AC



For PVA series small room AC



For PVS series rack AC



For PVA series small room AC



Centralized outdoor unit



Conventional outdoor unit (Single Fan)



Conventional outdoor unit (Dual Fans)



Conventional outdoor unit ▼

Model	System Num.	Heat exchange	Fan Num.	Air volume	Weight	L×W×H
Unit	PCS	kW	PCS	m3/h	kg	mm
PVP-26SF	Single-system	26	1	12000	112	1378×982×740
PVP-28SF	Single-system	28	1	11000	120	1378×982×740
PVP-34SF	Single-system	34	1	12000	128	1378×982×740
PVP-38SF	Single-system	38	1	12000	136	1378×982×740
PVP-45SF	Single-system	45	1	15000	138	1578×1275×750
PVP-56SF	Single-system	56	1	15000	152	1778×1275×750
PVP-66SF	Single-system	66	2	20000	168	1978×1275×740
PVP-76SF	Single-system	76	2	22200	178	2178×1275×740
PVP-88SF	Single-system	88	2	28000	188	2378×1275×750
PVP-96SF	Single-system	96	2	30000	198	2578×1275×750
PVP-56DF	Dual-system	56	1	15000	156	1778×1275×750
PVP-66DF	Dual-system	66	2	20000	169	1978×1275×740
PVP-76DF	Dual-system	76	2	22200	179	2178×1275×740
PVP-88DF	Dual-system	88	2	28000	189	2378×1275×750
PVP-96DF	Dual-system	96	2	30000	199	2578×1275×750

Centralized outdoor unit ▼

Model	System Num.	Heat exchange	Fan Num.	Air volume	Weight	L×W×H
Unit	PCS	kW	PCS	m3/h	kg	mm
PVP-45SV	Single-system	45	1	15000	140	1100×1100×1685
PVP-56SV	Single-system	56	1	15000	152	1100×1100×1685
PVP-66SV	Single-system	66	1	20000	168	1100×1100×1775
PVP-76SV	Single-system	76	1	20000	178	1100×1100×1775
PVP-88SV	Single-system	88	1	22000	188	1300×1100×1775
PVP-96SV	Single-system	96	1	24000	198	1300×1100×1775
PVP-56DV	Dual-system	56	1	15000	152	1100×1100×1685
PVP-66DV	Dual-system	66	1	20000	168	1100×1100×1775
PVP-76DV	Dual-system	76	1	20000	178	1100×1100×1775
PVP-88DV	Dual-system	88	1	22000	188	1300×1100×1775
PVP-96DV	Dual-system	96	1	24000	198	1300×1100×1775
PVP-110DV	Dual-system	110	2	30000	230	2210×1100×1685
PVP-130DV	Dual-system	130	2	36000	252	2210×1100×1775
PVP-150DV	Dual-system	150	2	37200	262	2210×1100×1775
PVP-160DV	Dual-system	160	2	39000	272	2500×1100×1775
PVP-180DV	Dual-system	180	2	45000	282	2500×1100×1775

Integrated power distribution cabinet

Power Range ▼

15 ~ 150kVA

Working method v

Three phase in, three phase out, double conversion online work.

Applications ▼

Widely used in IDC data centers, network servers and workstations, control systems, communication systems, office environment applications, etc.

It integrates the power supply and distribution system of the server room (ATS/MCCB, air conditioning distribution, lighting distribution, UPS power supply, UPS input and output distribution, IT distribution) into one cabinet, which is highly reliable, easy to use and easy to maintain.







- · High power density: modular design, on-demand configuration, supports up to 150kVA.
- · Integrated design: UPS power supply and power distribution are integrated in one cabinet.
- · High efficiency and energy saving: the system efficiency is up to 95% or more.
- · Intelligent HMI: 7-inch LCD color touch large screen, displaying a rich amount of information parameters.
- · Flexible installation method: server cabinet type appearance, can be installed directly inside the micro module.





Technical parameters ▼

			Integrat	ted power distribution o	cabinet		
Input	System	Capacity	15 ~ 45kVA	45~90kVA	90 ~ 150kVA		
	Rated Voltage		380/400/415VAC (L-L)				
	Rated Frequency		50/60Hz				
	Input PF		> 0.99				
	THDi		THDi < 3%				
	Voltage Range		228~478VAC (L-L)				
	Frequency Range		40 ~ 70Hz				
	Rated Voltage		380/400/415VAC (L-L)				
	Rated Frequency		50/60Hz				
Output	Output PF		1				
	Voltage Precision		±1%				
	THDu		THDu≤1%				
	Input Method		MCCB/ATS,Support single and dual inputs				
	Input Specification		160A	250A	400A		
Configuration	Output	AC/Others	4* (63A/3P or 40A/3P)				
		Lighting/weak power/	3*16A/1P				
		IT	2* (12*32A/1P)	2* (24*32A/1P)	2* (36*32A/1P)		
	Efficiency		>95%				
System	Display		7" LCD color touch screen				
	Lightning Protection		20kA , 8/20μs				
	Communication Interface		RS485				
	Size		600*1200*2000				
	Inlet Method		Up in and up out				
	Color		RAL9004				
	IP Class		IP20				



